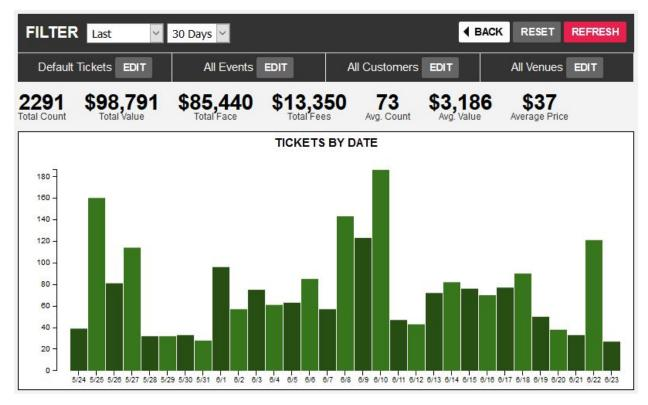


# PREKINDLE REPORTS

Quick Guide





Ticket Reporting Dashboard

#### **TICKET SALES REPORTING**

Prekindle's ticket sales reporting is highly flexible and accurate. Choose from a wide range of convenient date range filters, or dial in your own if needed. At a glance, recap summary statistics for any time range (eg: Average Ticket Price, Total Rebates Earned, etc.) Filters allow for narrowing down to specific events, ticket types, customers, and venues. Compare time periods to determine trends.

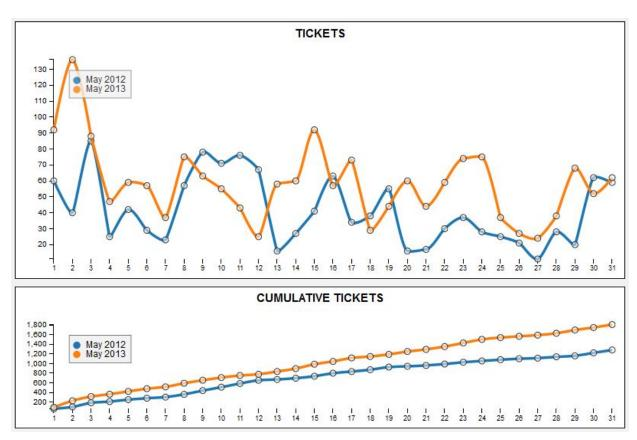
66

Virtually any report you can dream up is possible, thanks to Prekindle's flexible reporting controls.



#### **COMPARE PERIODS**

Choose two or more similar date ranges to make quick, insightful comparisons. Check sales and rebates, and make note of peaks, improvements, or shortfalls.



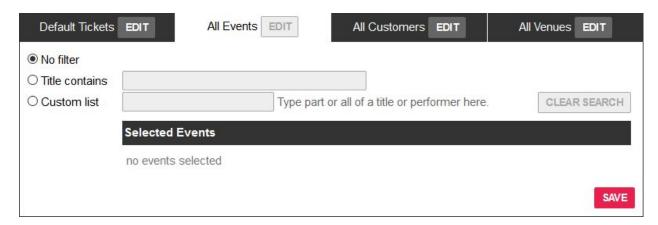
Period Comparison Reports

	Tickets	Events	Face Value	Fees Earned	Total
TOTAL	12642		\$231,930.40	\$32,663.95	\$264,594.35
JAN	1076	22	\$14,305.00	\$2,164.90	\$16,469.90
FEB	1013	24	\$13,767.00	\$2,177.70	\$15,944.70
MAR	1211	21	\$24,269.00	\$4,049.20	\$28,318.20
APR	1226	20	\$25,321.00	\$4,068.95	\$29,389.95
MAY	2363	15	\$70,497.00	\$6,636.20	\$77,133.20
JUN	271	15	\$3,250.00	\$542.00	\$3,792.00
JUL	343	24	\$4,599.00	\$686.00	\$5,285.00
AUG	507	29	\$7,384.00	\$1,055.00	\$8,439.00
SEP	1258	31	\$16,505.00	\$2,549.00	\$19,054.00
OCT	1345	25	\$19,199.70	\$2,966.50	\$22,166.20
NOV	1164	16	\$18,543.20	\$3,151.00	\$21,694.20
DEC	865	15	\$14,290.50	\$2,617.50	\$16,908.00

Exportable, tabular views are available for all reports

#### **EVENT TARGETING**

Any report can be narrowed down to inspect or compare specific events from the past, present, and future.



Event Filter Example

## **EVENT CHANNEL TRACKING**

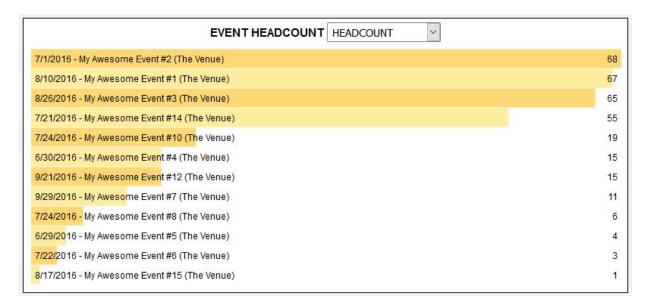
Use unique trackable links to gain insight into which channels are performing, and which ones are not.

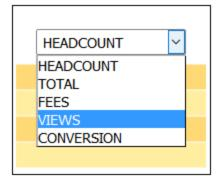
	you already, and some of them are used by Prekindle to promote y an make your own any time.	our event throu	ign
		Views	Sales
Default	http://www.prekindle.com/promo/id/24390158212428282	504	119
Facebook	http://www.prekindle.com/promo/id/24390158212428283	1192	871
Twitter	http://www.prekindle.com/promo/id/24390158212428284	11	0
Pinterest	http://www.prekindle.com/promo/id/24390158212428285	0	0
Facebook App	http://www.prekindle.com/promo/id/24390158212428286	0	0
Newsletter 4.22	http://www.prekindle.com/promo/id/24545708303022234	601	155

Channel Tracking

#### **EVENT COMPARISONS**

At a glance, compare performance of upcoming events, or targeted comparision events.

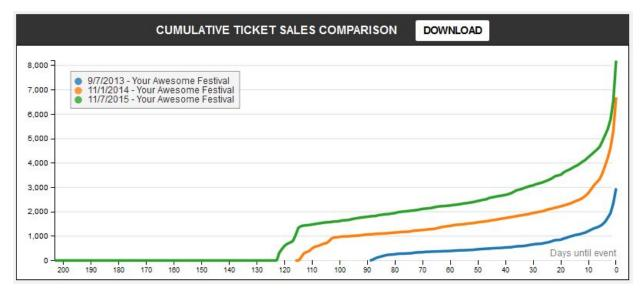




Choose to order and display by the following key metrics.

#### YEAR OVER YEAR COMPARISONS


Compare the sales curve between multiple events with year-over-year (YOY) graphs. With these visualization, you can quickly gauge your performance relative to another event.



Year Over Year (YOY) Report

#### **DAY-OF EVENT REPORTING**

Bookmark Prekindle's day-of metrics page for quick access to the important metrics of the day from your mobile device.



66

Get the numbers you need without the trip to the box-office.

#### **CUSTOMER REPORTING**

Prekindle's customer reporting exposes the details of your customer information and behavior. Top zipcodes, visualized map, exportable mailing lists, and customer drill-downs give you the tools you need to market your events.

66

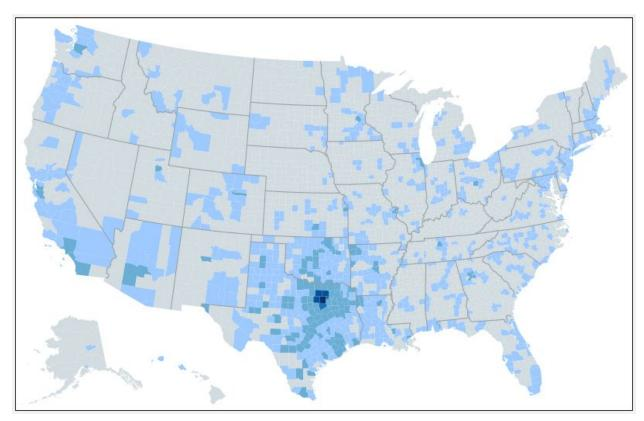
#### Pinpoint your best customers so that you can better serve and reward them.

TOP 5 ZIPCODES DOWNLOAD										
Zipcode	City	State	Tickets Sold							
75214	Dallas	TX	1272							
75215	Dallas	TX	989							
75216	Dallas	TX	832							
75217	Dallas	TX	543							
75218	Dallas	TX	222							

Top Zipcodes



Exportable Email Mailing Lists



Customer Map Visualization

## **DETAILED TRANSACTIONAL LOGGING**

Monitor detailed transactional logs to audit credit card charges and refunds. Roll data up daily or monthly. Inspect the history of face values, fees, and taxes.

					Tickets				Merch	andise	•	Print	& Mail	
Date	Туре	Amount	Qty.	Base	Rebate	PK	Tax	Qty.	Base	PK	S&H	Amount	Rebate	Filtered
6/22/2016 7:43 AM	Web Charge	53.00	1	45.00	7.00	1.00	-	0	114	-			. 8	
6/22/2016 8:10 AM	Web Charge	44.00	2	36.00	6.00	2.00	2	0					. 8	. 2
6/22/2016 8:28 AM	Web Charge	72.00	2	60.00	10.00	2.00	-	0			8.5			
6/22/2016 8:31 AM	Web Charge	84.00	2	72.00	10.00	2.00	-	0			100			
6/22/2016 9:18 AM	Web Charge	140.00	2	120.00	18.00	2.00	-	0	1.4	-			- 8	
6/22/2016 9:22 AM	Web Charge	27.00	1	22.00	4.00	1.00	2	0						. 2
6/22/2016 9:41 AM	Web Charge	58.00	2	48.00	8.00	2.00	-	0			8.5			
6/22/2016 10:06 AM	Web Charge	84.00	2	72.00	10.00	2.00	-	0			100			
6/22/2016 10:14 AM	Web Charge	48.00	2	40.00	6.00	2.00	-	0	114	-				
6/22/2016 10:17 AM	Web Charge	84.00	3	72.00	9.00	3.00	- 2	0					. 8	

#### **GOOGLE ANALYTICS & FACEBOOK PIXEL**

Paste tracking pixels into any of your event pages, right from the Prekindle dashboard.





#### **CUSTOM BUILT REPORTS**

Missing something? Prekindle is committed to providing you with the data that you need. Work with your client rep to access any data that is not currently visible on your dashboard. Remember, it's your data. Demand it.

# clients@prekindle.com

#### **MORE INFORMATION**

Visit http://www.prekindle.com/sell-tickets

Ask clients@prekindle.com